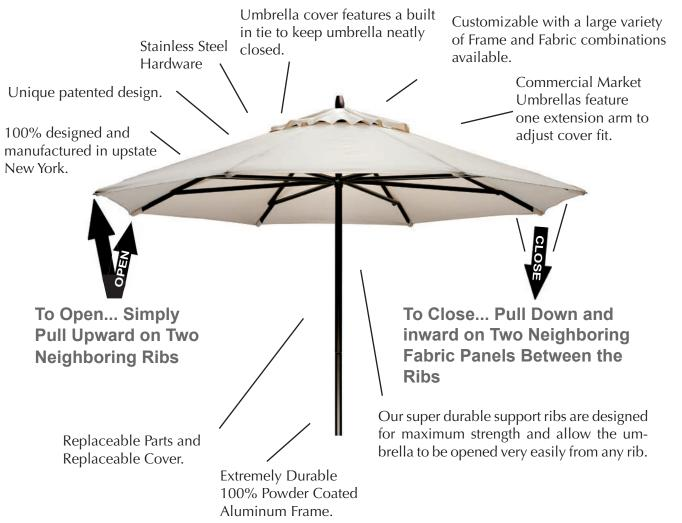
FEATURES & BENEFITS COMMERCIAL MARKET UMBRELLAS



Simple yet effective, our unique and patented (US 8,230,869 / 8,302,616) mechanisms allow you to raise and lower your umbrella by simply pulling on the ribs or pushing on the fabric. This design is especially helpful with the use of larger dining tables where access to the umbrella crank is limited. It also adds to the durability and aesthetics of the umbrella.

Commercial Market Umbrella Textured Powdercoat Frame Color Options



Value Market Umbrella Frame Color Options



Grey Finishes



Value White Frame Coordinates with White, Snow & Warm Finishes



Value Bronze Frame Coordinates with Kona and Beachwood Finishes



Finish

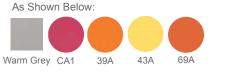


Value Mocha Frame Coordinates with Desert Finish









Note: CA1 is available through our Sunbrella Stock Book Program



Commercial Market Umbrellas See Powdercoat Frame Colors on p. 86 and Cushion Fabrics on pp. 114-117.

Also available in Sunbrella[®] Stock Book Program see p. 118. Important: All umbrellas must be securely fastened to an appropriate base and closed and tied securely during heavy winds.



670 7 1/2' Commercial Market Umbrella Weight:13 lbs 3/3



600 9' Commercial Market Umbrella Weight: 14 lbs 3/3



Snow

CG1

Note: CG1 is available through our Sunbrella Stock Book Program

17A

Kona








Value Market Umbrellas See frame color options on p.86, Cushion Fabric selection on pp. 114-117.

Also available in Sunbrella® Stock Book Program see p. 118.



Important: All umbrellas must be securely fastened to an appropriate base and closed and tied securely during heavy winds.





Umbrella Base Selection



#12 24" Square Steel Market Base 55 lbs. 24" square, 5/16" thick, 10.5" Height. 3/3

	5/5
#W White	#N Navy
#6 Snow	#T Graphite
#8 Black	#D Desert
#Y Warm Grey	#L Silver
#K Kona	#J Beachwood

Free-standing and under table use



#13 16" Weighted Base w/ Handle 45 lbs. With carry handle. 16" Dia., 6" Height. 1/1

#W White (coordinates with White, Snow & Warm Grey)

#0TT Graphite (coordinates with Silver and Graphite)

#Z Bronze (coordinates with Kona, Beachwood & Desert). Under table use only

#38 21" Round Weighted Base w/ Wheels 80 lbs. 21" Dia., 14.5" Height. 1/1

#W White (coordinates with White, Snow & Warm Grey)

#8 Black

#T Graphite (coordinates with Silver and Graphite)

#Z Bronze (coordinates with Kona, Beachwood & Desert).

Free-Standing & under table use (excluding tables using 1W20,1W50 & 2280 Legs)



#37 24" Round Weighted Base w/ Wheels 120 lbs. 24" Dia., 20.25" Height. 1/1

#W White (coordinates with White, Snow & Warm Grey)

with Silver and Graphite)

#8 Black

#Z Bronze (coordinates with Kona, Beachwood & Desert).

#T Graphite (coordinates

Free-Standing use only

#8 Black